


# **PIVOT** <sup>•</sup>

Model: PVC10-SBUX-CAFE-POS1

# Starbucks® POS Cart

Project:



### ROUGH-IN DATA

	Cart Dimension (inches) (cm)			Weight (lbs)	Voltage	AMPS	Plumbing (Water)	Construction Countertops	Coffee	Lighting Type
Model	L	D	Н	(kg) no equipment			(Sewage)			
PVC10-SBUX-CAFE-POS1	108 274	34 86	96 243	1,314 596	120	15	N/A N/A	CRS/SS/AL Quartz	POS	LED



MAIN: 404.671.9325 | EMAIL: SALES@PIVOTCORP.COM 851 HICKORY FLAT HWY. CANTON, GA 30115 www.PIVOTCORP.COM

# Starbucks® POS Cart

Project:

## **STANDARD FEATURES**

#### DESIGN

Model:

Starbucks® POS Cart

PVC10-SBUX-CAFE-POS1

- Designed as a Front Line Cart to form a Starbucks<sup>®</sup> Cart Cafe
- Signature PIVOT Box Canopy design
- Beautiful 3D LED Illuminated Branding on the top of the Canopy and on both Sides
- Features a 48 inch Under Counter Refrigerator
- Recessed LED Ceiling Lights
- Beautiful and Updatable furniture grade
  Walnut Veneers
- Quartz Countertop Star Gazer
- 2 Lockable Storage Cabinets with Shelves
- Industrial Wheels Rear Locking
- Finished Roof System

#### DIMENSION

Approximately - 9 ft (Length) by 34 inches (Depth) by 8 ft (Height)

#### CONSTRUCTION

- Base Construction STEEL
- Canopy ALUMINUM
- Countertops Quartz

#### MATERIAL FINISH

- Powder Coated Steel SATIN BLACK
- Veneers WALNUT PREMIUM WOOD

#### UTILITIES

- Electric 120V 15AMP
- Electric PIVOT Power In Module and Power Distribution Module
- Requires NO Water Supply
- Requires NO Sewage

#### LIGHTING

 LED Lights - TOTAL 19.5 Watts for Low Energy Consumption - 3000K (Warm White)

PINOT <sup>®</sup>

#### WEIGHT

 Approximately 1,314 lbs dry weight (Includes Refrigerator - No Add'l Equipment - not crated)

#### INSTALLATION

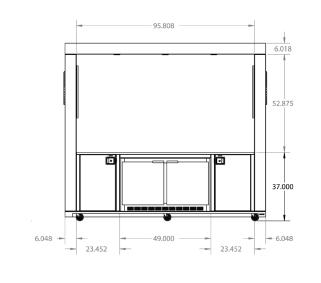
- Cart comes pre-assembled from the factory
- Canopy installs in approximately 45 minutes

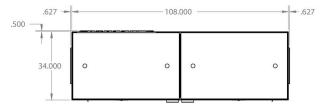
#### CERTIFICATION

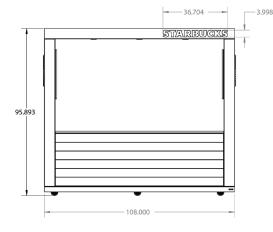
UL LISTED



## PLAN VIEW











MAIN: 404.671.9325 | EMAIL: SALES@PIVOTCORP.COM 851 HICKORY FLAT HWY. CANTON, GA 30115 www.PIVOTCORP.COM